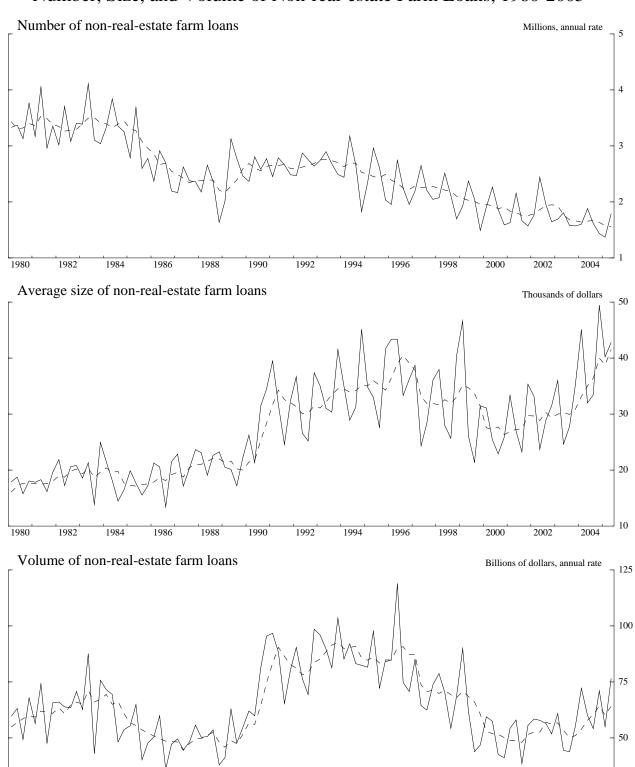
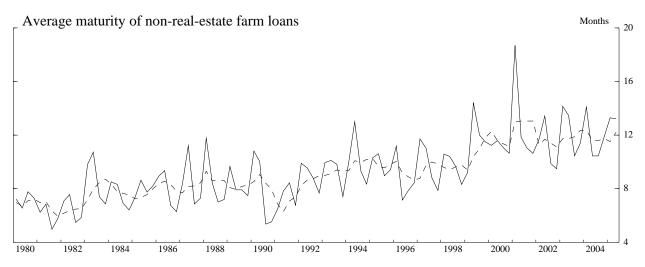
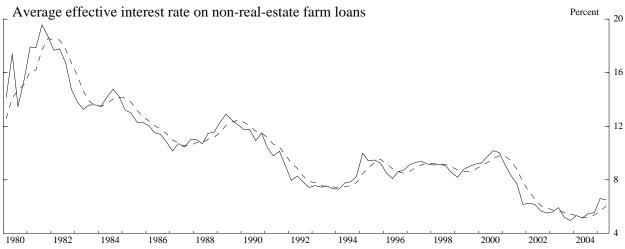
Chart 1
Number, Size, and Volume of Non-real-estate Farm Loans, 1980-2005

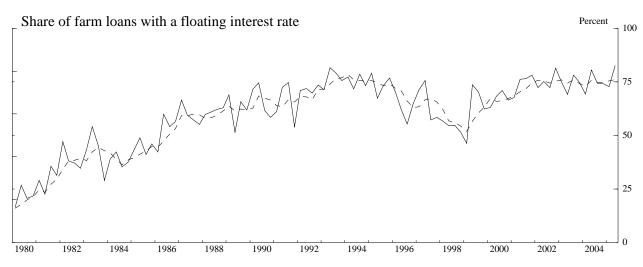


⁻⁻ Four-quarter moving average. Source. Survey of Terms of Bank Lending to Farmers.

Chart 2
Maturity and Interest Rate of Non-real-estate Farm Loans, 1980-2005







Note. Effective (compounded) annual interest rates are calculated from the stated rate and other terms of the loans and weighted by loan size.

-- Four-quarter moving average.

Source. Survey of Terms of Bank Lending to Farmers.