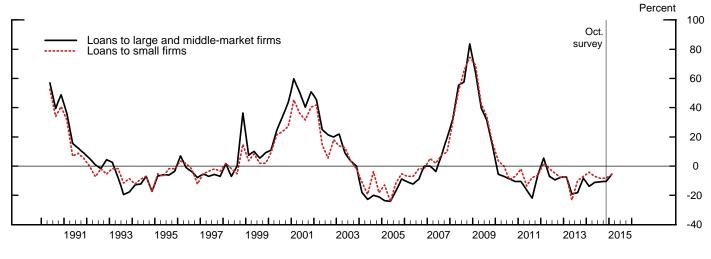
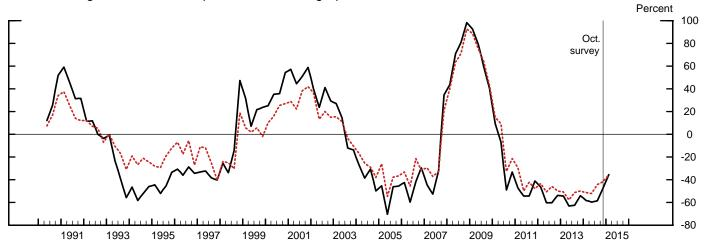
Measures of Supply and Demand for Commercial and Industrial Loans, by Size of Firm Seeking Loan

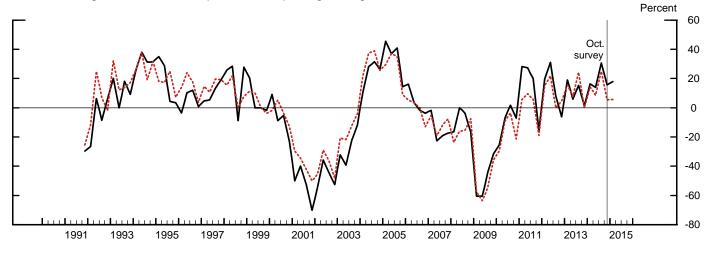
Net Percentage of Domestic Respondents Tightening Standards for Commercial and Industrial Loans



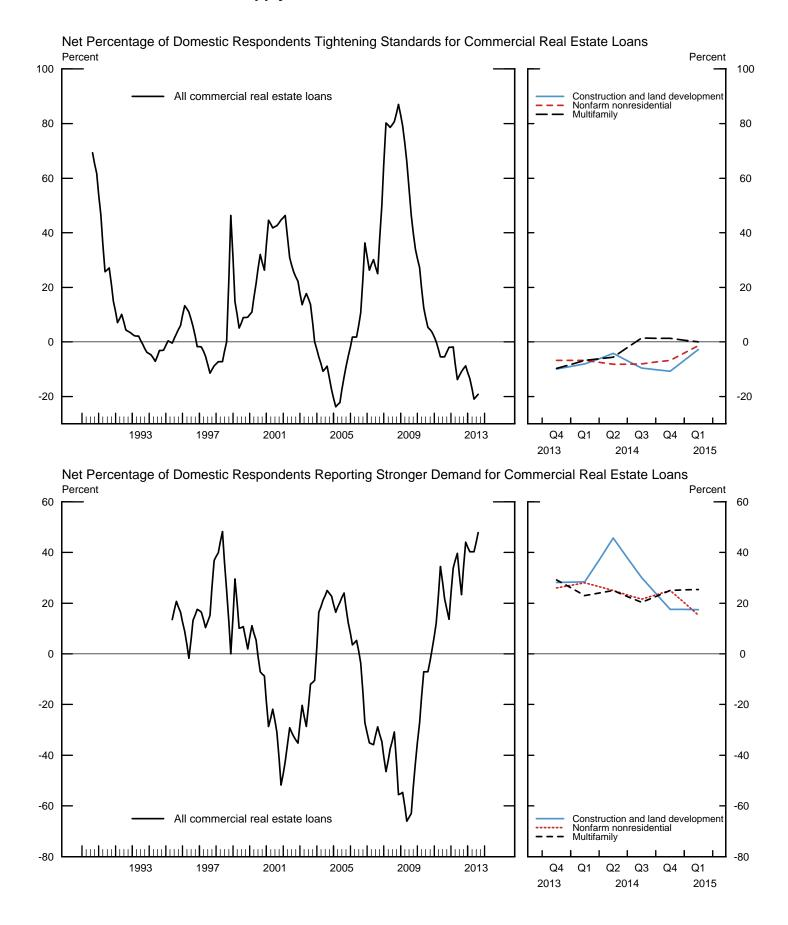
Net Percentage of Domestic Respondents Increasing Spreads of Loan Rates over Bank's Cost of Funds



Net Percentage of Domestic Respondents Reporting Stronger Demand for Commercial and Industrial Loans

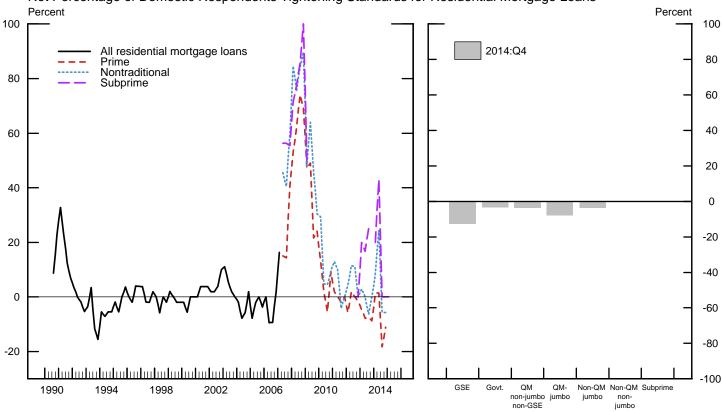


Measures of Supply and Demand for Commercial Real Estate Loans

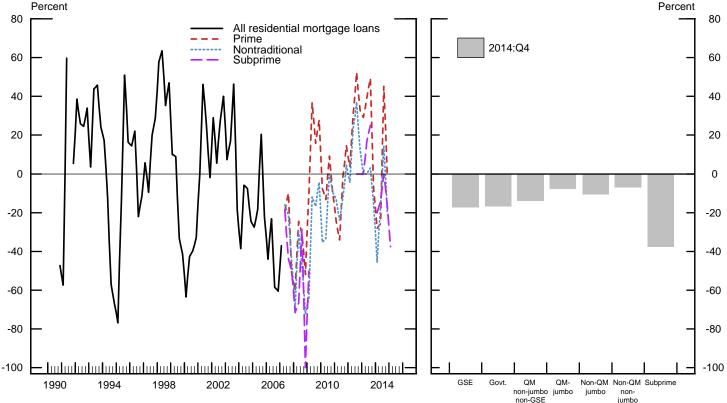


Note: For data starting in 2013:Q4, changes in demand for construction and land development, nonfarm nonresidential, and multifamily loans are reported separately.

Measures of Supply and Demand for Residential Mortgage Loans



Net Percentage of Domestic Respondents Reporting Stronger Demand for Residential Mortgage Loans Percent

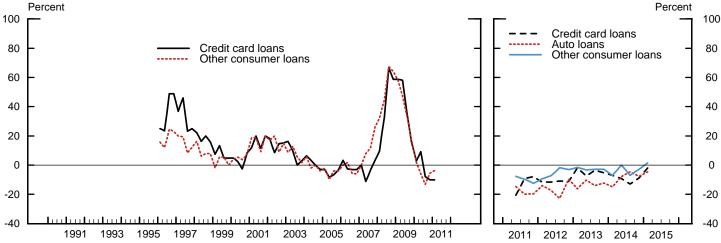


Net Percentage of Domestic Respondents Tightening Standards for Residential Mortgage Loans

Note: For data starting in 2007:Q2, changes in standards and demand for prime, nontraditional, and subprime mortgage loans are reported separately. For data starting in 2014:Q4, changes in standards and demand were expanded into the following seven categories: GSE-eligible; government; QM non-jumbo non-GSE-eligible; QM-jumbo; non-QM jumbo; non-QM non-jumbo; and subprime. Series are not reported when the number of respondents is three or fewer.

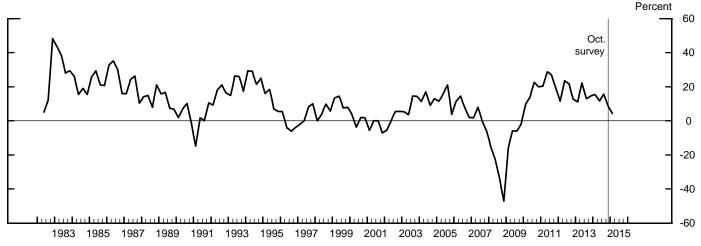
Measures of Supply and Demand for Consumer Loans

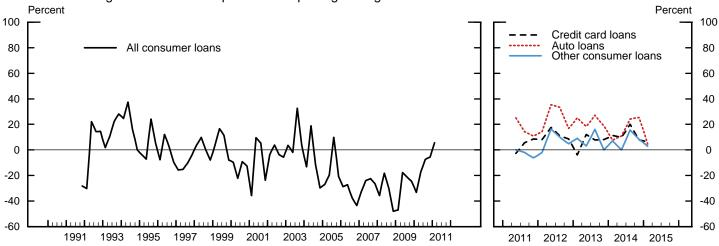
Net Percentage of Domestic Respondents Tightening Standards for Consumer Loans



Note: For data starting in 2011:Q2, changes in standards for auto loans and consumer loans excluding credit card and auto loans are reported separately. In 2011:Q2 only, new and used auto loans are reported separately and equally weighted to calculate the auto loans series.

Net Percentage of Domestic Respondents Reporting Increased Willingness to Make Consumer Installment Loans





Net Percentage of Domestic Respondents Reporting Stronger Demand for Consumer Loans

Note: For data starting in 2011:Q2, changes in demand for credit card loans, auto loans, and consumer loans excluding credit card and auto loans are reported separately.